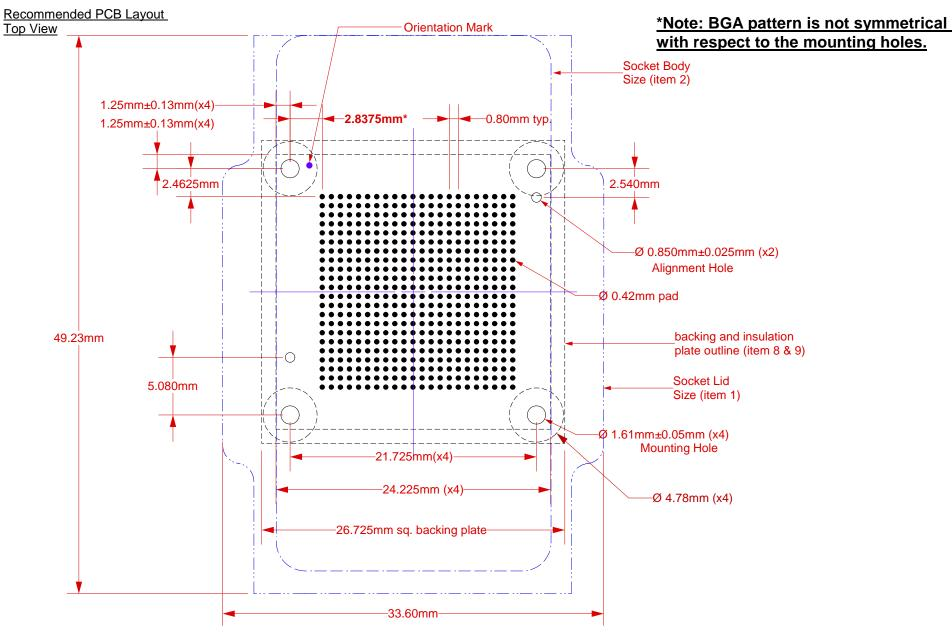


	CG-BGA-4008 Drawing	Status: Released	Scale:	1.25:1	Rev: A
•	© 2010 IRONWOOD ELECTRONICS, INC. Tele: (952) 229-8200 www.ironwoodelectronics.com	Drawing: Vinayak R		Date: 2/18/10	
		File: CG-BGA-4008 Dwg Modified:			

<u>All Tolerances:</u> ±0.125mm (unless stated otherwise). Materials and specifications are subject to change without notice.



Target PCB Recommendations
Total thickness: 1.5mm min.
Plating: Gold or Solder finish

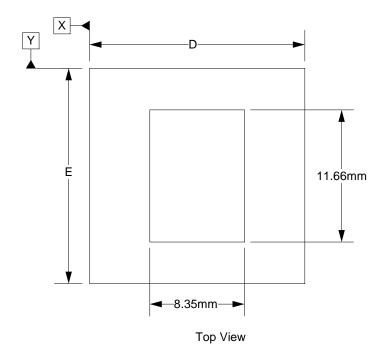
DXF DATA WILL BE PROVIDED

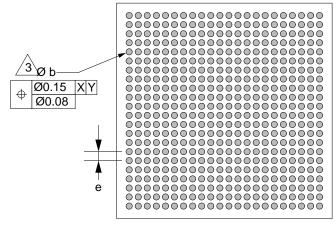
Recommended PCB Layout Tolerances: ±0.025mm [±0.001"] unless stated otherwise.

	CG-BGA-4008 Drawing	Status: Released	Scale	e: 3:1	Rev: A
•	© 2010 IRONWOOD ELECTRONICS, INC. Tele: (952) 229-8200 www.ironwoodelectronics.com	Drawing: Vinayak R		Date: 2/18/10	
		File: CG-BGA-4008 Dwg		Modified:	

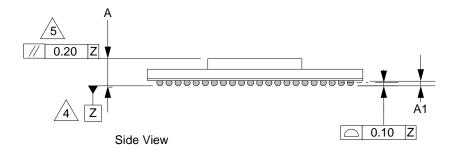
PAGE 2 of 5

Compatible BGA Spec.





Bottom View



1 Dimensions are in millimeters.

Interpret dimensions and tolerances per ASME Y14.5M-1994.

Dimension b is measured at the maximum solder ball diameter, parallel to datum plane Z.

Datum Z (seating plane) is defined by the spherical crowns of the solder balls.

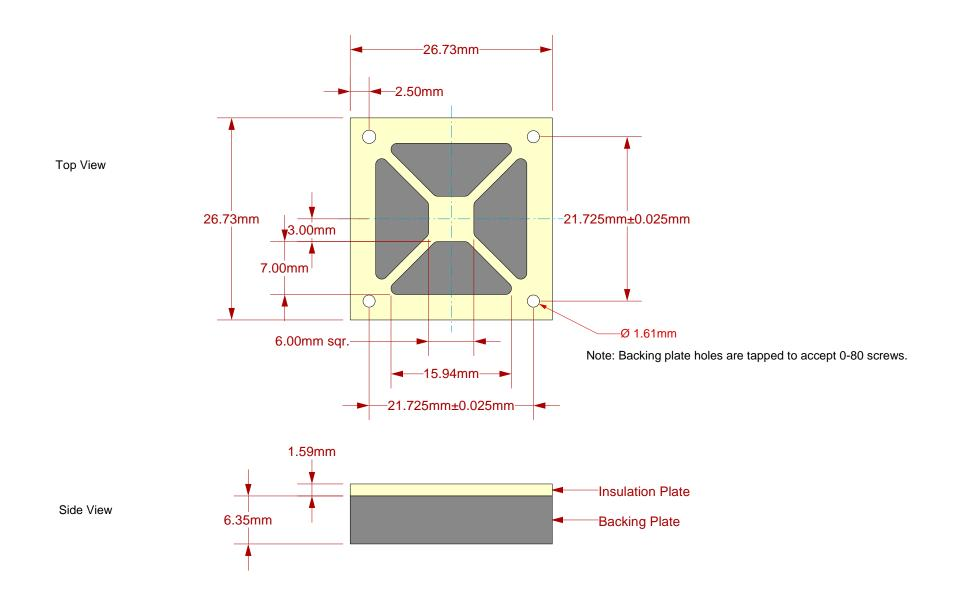
Parallelism measurement shall exclude any effect of mark on top surface of package.

DIM	MIN	MAX		
Α		4.00		
A1	0.36	0.46		
b	0.50			
D	19.0 BSC			
Е	19.0 BSC			
е	0.8 BSC			

Array: 22 X 22

	CG-BGA-4008 Drawing	Status: Released	Scale:	-	Rev: A
•	© 2010 IRONWOOD ELECTRONICS, INC. Tele: (952) 229-8200 www.ironwoodelectronics.com	Drawing: Vinayak R		Date: 2/18/10	
		File: CG-BGA-4008 Dwg		Modified:	

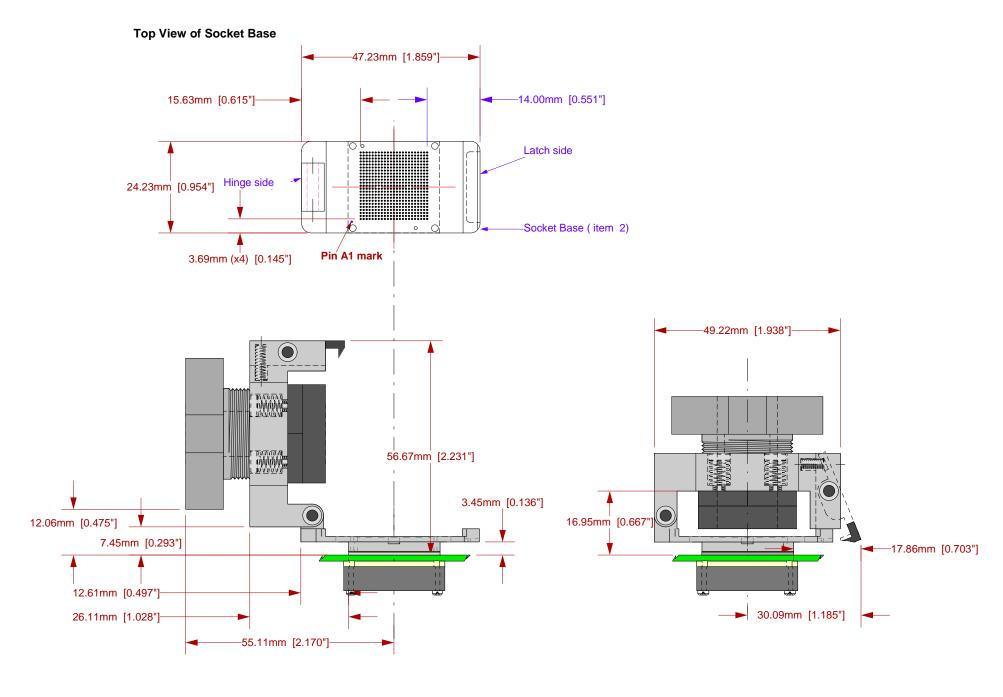
PAGE 3 of 5



Description: Backing Plate with Insulation Plate

	CG-BGA-4008 Drawing	Status: Released	Scale:	2:1	Rev: A	7
4	© 2010 IRONWOOD ELECTRONICS, INC. Tele: (952) 229-8200 www.ironwoodelectronics.com	Drawing: Vinayak R		Date: 2/18/10		
		File: CG-BGA-4008 Dwg	e: CG-BGA-4008 Dwg Modified:			

All dimensions are in mm.
All tolerences are +/- 0.125mm.
(Unless stated otherwise)



	CG-BGA-4008 Drawing	Status: Released	Scale:	1.25:1	Rev: A	
•	© 2010 IRONWOOD ELECTRONICS, INC. Tele: (952) 229-8200 www.ironwoodelectronics.com	Drawing: Vinayak R		Date: 2/18/10		
		File: CG-BGA-4008 Dwg		Modified:		

All dimensions are in mm.
All tolerences are +/- 0.125mm.
(Unless stated otherwise)

PAGE 5 of 5