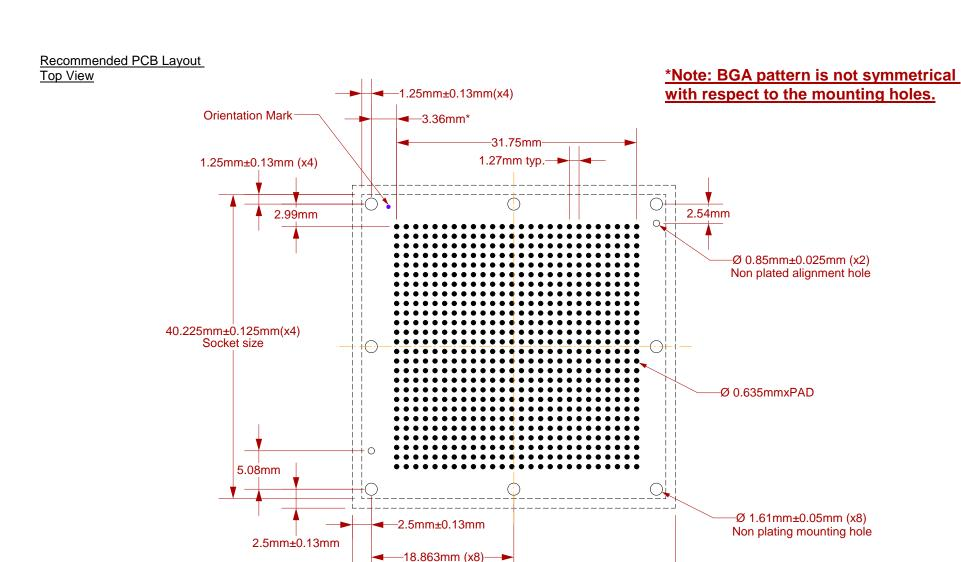


	SG-BGA-6013 Drawing	Status: Released	Scale:	-	Rev: G
	Tele: (952) 229-8200	Drawing: Meghann Fedde		Date: 8/20/01	
		File: SG-BGA-6013 Dwg.mcd		Modified: 6/15/09, AE	

All tolerances: ±0.125mm (unless stated otherwise). Materials and specifications are subject to change without notice.



42.725mm±0.125mm (x4) Backing plate size

<u>Target PCB Recommendations</u> Total thickness: 2.4mm min.

Plating: Gold or Solder finish

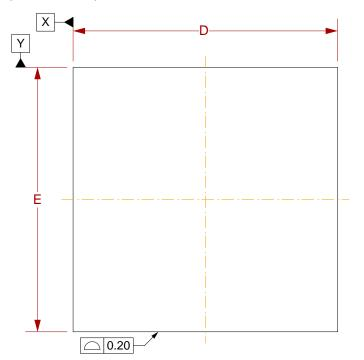
PCB Pad height: Same or higher than solder mask

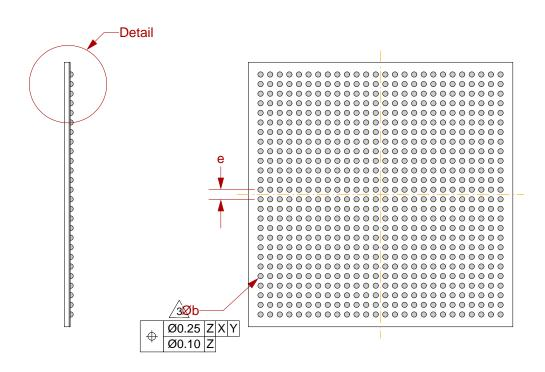
NOTE: Steel backing plate may be required based on end user's application

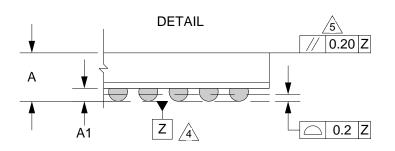
Recommended PCB Layout Tolerances: ±0.025mm [±0.001"] unless stated otherwise.

SG-BGA-6013 Drawing	Status: Released	Scale: 2:1		Rev: G
© 2009 IRONWOOD ELECTRONICS, INC. 11351 Rupp Drive, Suite 400, Burnsville, MN 55337 Tele: (952) 229-8200 www.ironwoodelectronics.com	Drawing: Meghann Fedde		Date: 8/20/01	
	File: SG-BGA-6013 Dwg.mcd		Modified: 6/15/09, AE	

Compatible BGA Spec







Dimensions are in millimeters.

Interpret dimensions and tolerances per ASME Y14.5M-1994.

Dimension b is measured at the maximum solder ball diameter, parallel to datum plane Z.

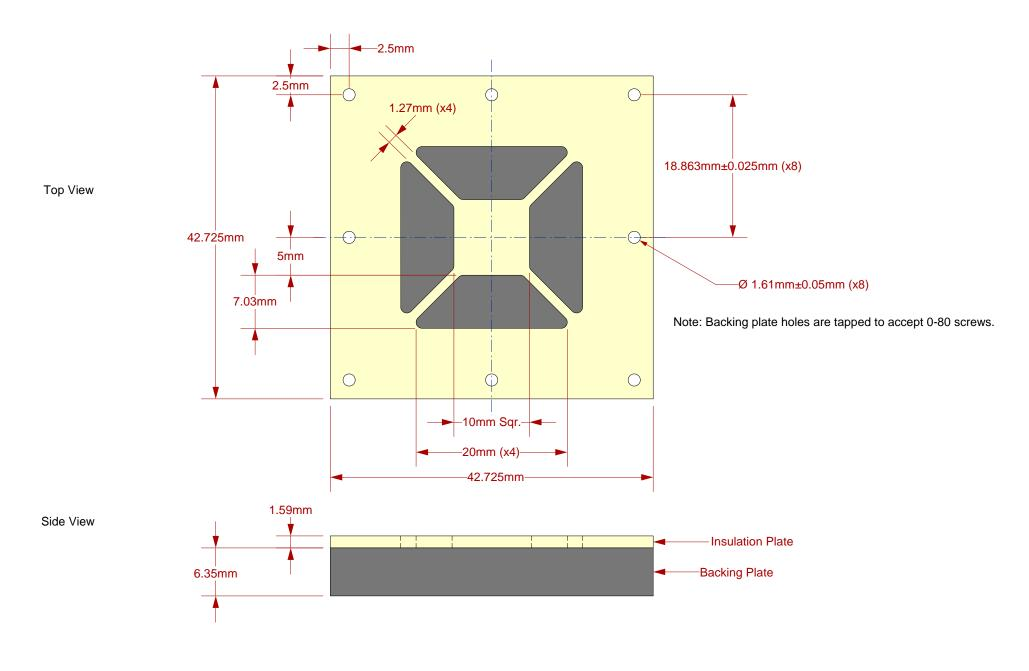
Datum Z (seating plane) is defined by the spherical crowns of the solder balls.

Parallelism measurement shall exclude any effect of mark on top surface of package.

DIM	MIN	MAX
Α		2.5
A1	0.5	0.7
b		0.90
D	35.0	BSC
Е	35.0) BSC
е	1.2	7 BSC

Array 26x26

SG-BGA-6013 Drawing	Status: Released	Scale: -		Rev: G
© 2009 IRONWOOD ELECTRONICS, INC. 11351 Rupp Drive, Suite 400, Burnsville, MN 55337	Drawing: Meghann Fedde		Date: 8/20/01	
Tele: (952) 229-8200 www.ironwoodelectronics.com	File: SG-BGA-6013 Dwg.mcd		Modified: 6/15/09, AE	



Description: Insulation Plate and Backing Plate

SG-BGA-6013 Drawing	Status: Released	Scale: -		Rev: G
© 2009 IRONWOOD ELECTRONICS, INC. 11351 Rupp Drive, Suite 400, Burnsville, MN 55337 Tele: (952) 229-8200 www.ironwoodelectronics.com	Drawing: Meghann Fedde		Date: 8/20/01	
	File: SG-BGA-6013 Dwg.mcd		Modified: 6/15/09, AE	

All dimensions are in mm.
All tolerences are +/- 0.125mm.
(Unless stated otherwise)