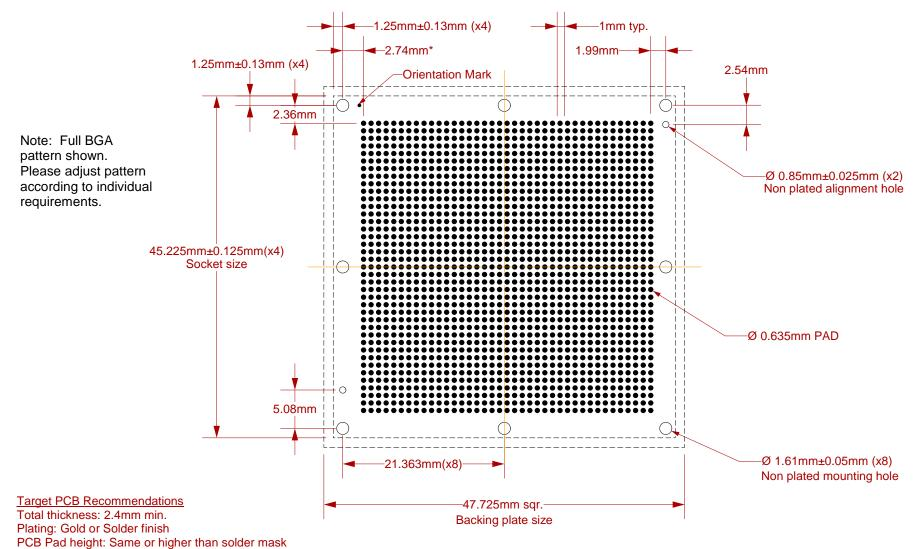


SG-BGA-6049 Drawing	Status: Released	Scale: -	Rev: H	All tolerances: ±0.12 otherwise). Materials
© 2009 IRONWOOD ELECTRONICS, INC. 11351 Rupp Drive, Suite 400, Burnsville, MN 55337	Drawing: H. Hansen Date: 5/1		/02	are subject to change
Tele: (952) 229-8200 www.ironwoodelectronics.com	File: SG-BGA-6049 Dwg	Modified:	7/21/09, AE	PAGE

Il tolerances: ±0.125mm (unless stated therwise). Materials and specifications re subject to change without notice.

1 of 4

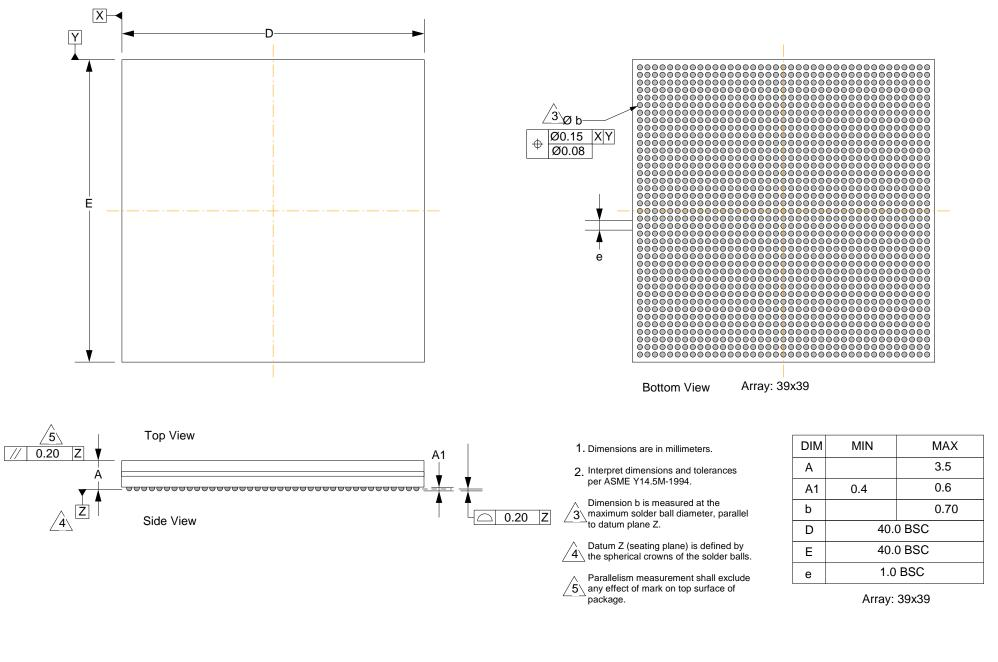


NOTE: Steel backing plate may be required based on end user's application

Recommended PCB Layout Tolerances: ±0.025mm [±0.001"] unless stated otherwise.

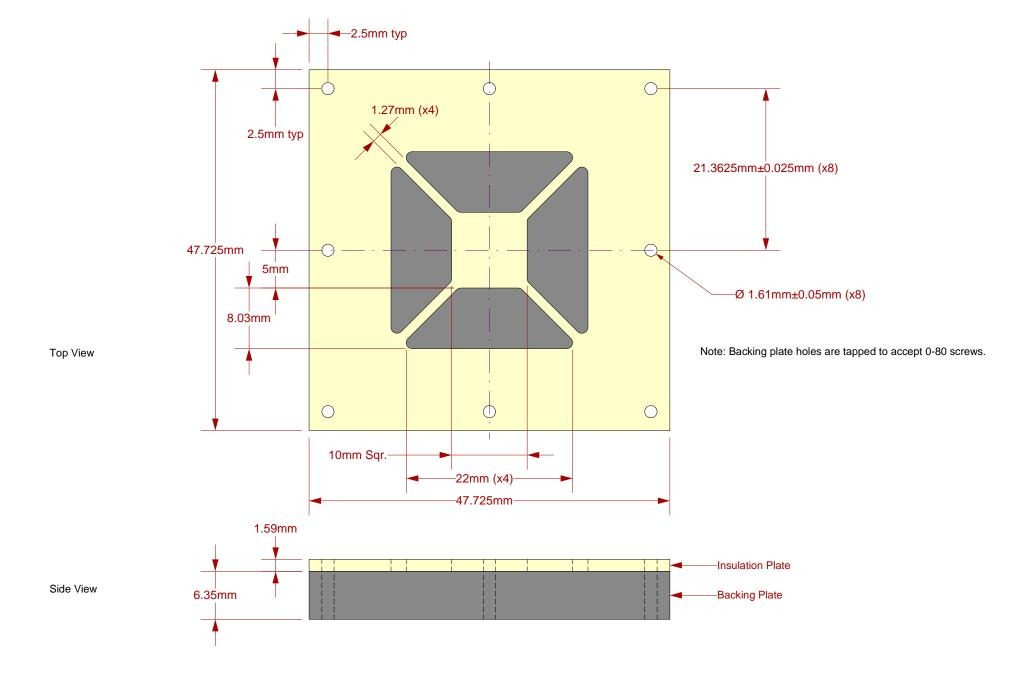
	SG-BGA-6049 Drawing	Status: Released	Scale: 2:1		Rev: H
	© 2009 IRONWOOD ELECTRONICS, INC. 11351 Rupp Drive, Suite 400, Burnsville, MN 55337	Drawing: H. Hansen		Date: 5/1/02	
7	Tele: (952) 229-8200 www.ironwoodelectronics.com	File: SG-BGA-6049 Dwg		Modified: 7/21/09, AE	

PAGE 2 of 4



SG-BGA-6049 Drawing	Status: Released	Scale:	: 2:1	Rev: H
© 2009 IRONWOOD ELECTRONICS, INC. 11351 Rupp Drive, Suite 400, Burnsville, MN 55337 Tele: (952) 229-8200 www.ironwoodelectronics.com	Drawing: H. Hansen		Date: 5/1/02	
	File: SG-MGA-6049 Dwg		Modified: 7/21/09, AE	

PAGE 3 of 4



Description: Insulation Plate and Backing Plate

SG-BGA-6049 Drawing	Status: Released	Scale: 2:1		Rev: H	
© 2009 IRONWOOD ELECTRONICS, INC. 11351 Rupp Drive, Suite 400, Burnsville, MN 55337 Tele: (952) 229-8200 www.ironwoodelectronics.com	Drawing: H. Hansen	Date: 5/1/02		02	
	File: SG-MGA-6049 Dwg		Modified: 7/21/09, AE		

All dimensions are in mm. All tolerences are +/- 0.125mm. (Unless stated otherwise)

PAGE 4 of 4