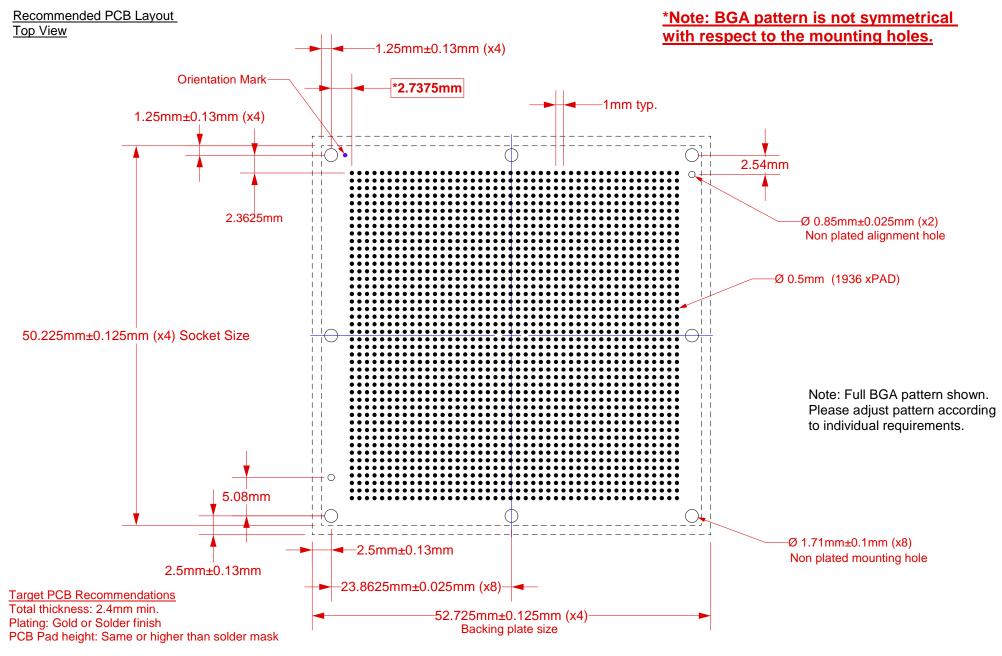


	SG-BGA-6296 Drawing	Status: Released	Scale: -		Rev: A
	© 2010 IRONWOOD ELECTRONICS, INC. Tele: (952) 229-8200 www.ironwoodelectronics.com	Drawing: Vinayak R		Date: 1/14/09	
		File: SG-BGA-6296 Dwg		Modified:	

All tolerances: ±0.125mm (unless stated otherwise). Materials and specifications are subject to change without notice.

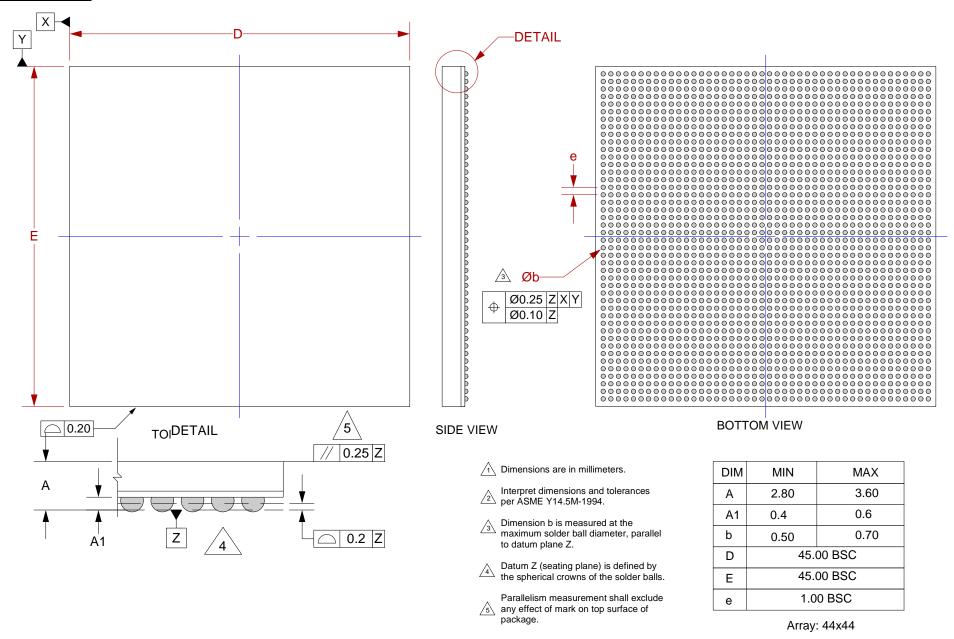


NOTE: Steel backing plate may be required based on end user's application

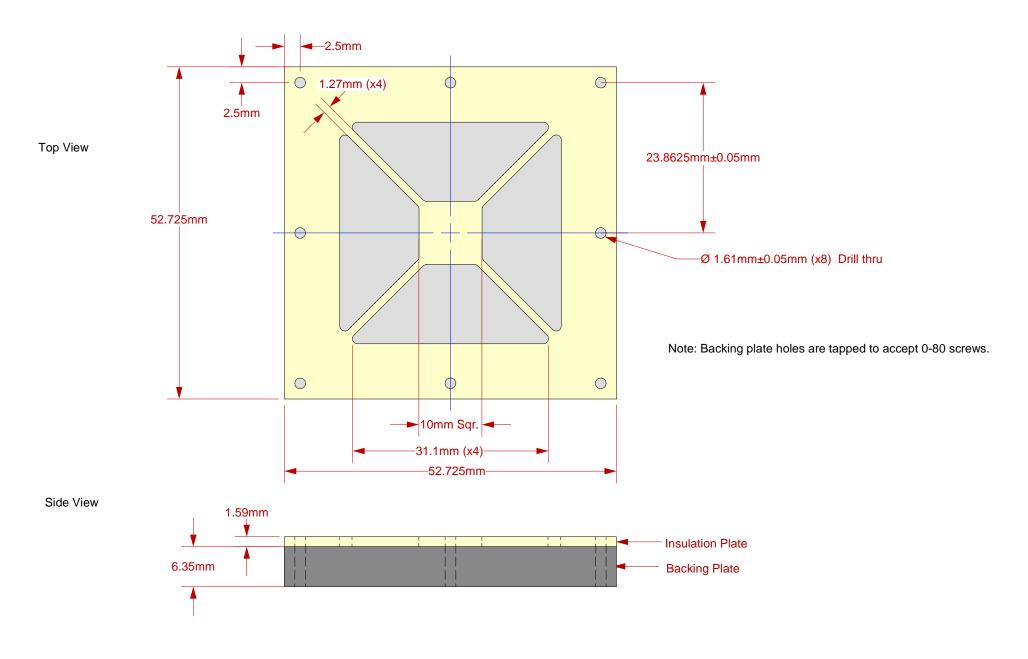
Recommended PCB Layout Tolerances: ±0.025mm [±0.001"] unless stated otherwise.

SG-BGA-6296 Drawing	Status: Released	Scale: 2:1		Rev: A
© 2010 IRONWOOD ELECTRONICS, INC. Tele: (952) 229-8200 www.ironwoodelectronics.com	Drawing: Vinayak R		Date: 1/14/09	
	File: SG-BGA-6296 Dwg		Modified:	

Compatible BGA Spec



	SG-BGA-6296 Drawing	ring Status: Released Sca		: -	Rev: A
	© 2010 IRONWOOD ELECTRONICS, INC. Tele: (952) 229-8200 www.ironwoodelectronics.com	Drawing: Vinayak R		Date: 1/14/09	
'		File: SG-BGA-6296 Dwg		Modified:	



Description: Insulation Plate and Backing Plate

	SG-BGA-6296 Drawing	Status: Released	Scale	1:0.6	Rev: A
	© 2010 IRONWOOD ELECTRONICS, INC. Tele: (952) 229-8200 www.ironwoodelectronics.com	Drawing: Vinayak R		Date: 1/14/09	
		File: SG-BGA-6296 Dwg		Modified:	

All dimensions are in mm.
All tolerences are +/- 0.125mm.
(Unless stated otherwise)