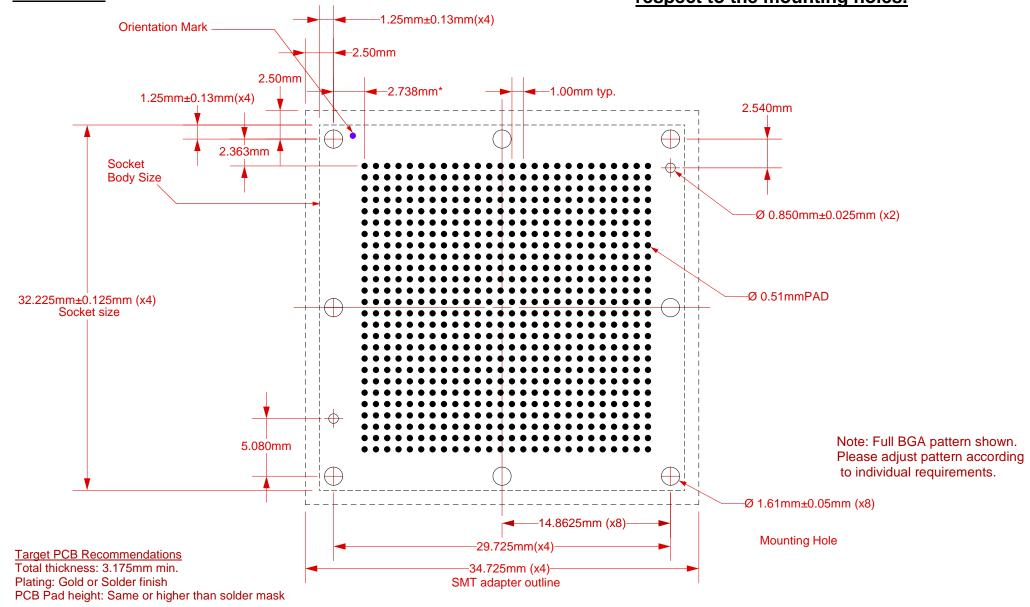


## Socket is used with Ironwood's SMT adapter - (sold sepately)

SG-BGA-6364 Drawing		Status: Released	Scale: NA		Rev: A
3	© 2012 IRONWOOD ELECTRONICS, INC. Tele: (952) 229-8200 www.ironwoodelectronics.com	Drawing: V. Panavala		Date: 8/29/2012	
		File: SG-BGA-6364 Dwg.mcd		Modified:	

All tolerances: ±0.125mm (unless stated otherwise). Materials and specifications are subject to change without notice.

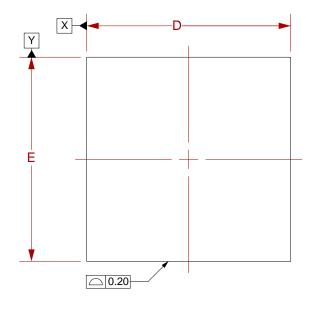
\*Note: BGA pattern is not symmetrical with respect to the mounting holes.

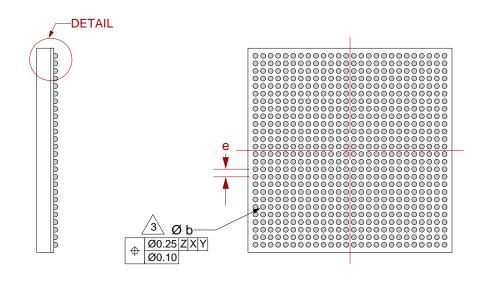


NOTE: Steel backing plate may be required based on end user's application

Recommended PCB Layout Tolerances: ±0.025mm [±0.001"] unless stated otherwise.

SG-BGA-6364 Drawing	Status: Released	Scale:	2:1	Rev: A
© 2012 IRONWOOD ELECTRONICS, INC. Tele: (952) 229-8200	Drawing: V. Panavala		Date: 8/29/2012	
www.ironwoodelectronics.com	File: SG-BGA-6364 Dwg.mcd		Modified:	

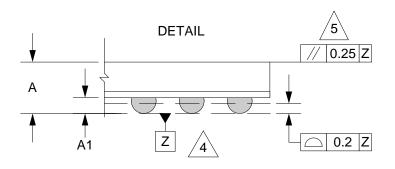




TOP VIEW

SIDE VIEW

BOTTOM VIEW



- 1. Dimensions are in millimeters.
- 2. Interpret dimensions and tolerances per ASME Y14.5M-1994.
- Dimension b is measured at the maximum solder ball diameter, parallel to datum plane Z.
- Parallelism measurement shall exclude any effect of mark on top surface of package.

DIM	MIN	MAX			
Α		3.5			
A1	0.4	0.6			
b		0.7			
D	27.0 BSC				
Е	27.0 BSC				
е	1.00 BSC				

Array 26 x 26

SG-BGA-6364 Drawing	Status: Released	Scale: NA		Rev: A
© 2012 IRONWOOD ELECTRONICS, INC. Tele: (952) 229-8200	Drawing: V. Panavala		Date: 8/29/2012	
www.ironwoodelectronics.com	File: SG-BGA-6364 Dwg.mcd		Modified:	

PAGE 3 of 3